

### **OVERVIEW**

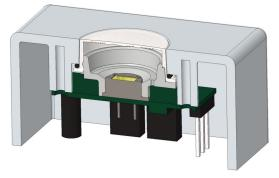
Motion detection lens for security and lighting applications. 360deg beam pattern with 100deg FOV within 6m diameter area. Lens can be flush mounted with product housing - ideal for devices where strong aesthetic appearance is important.

## **FEATURES**

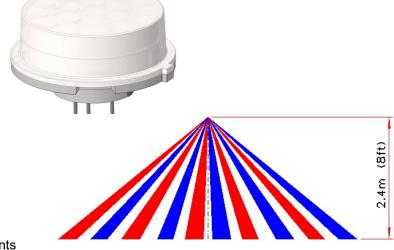
- Designed to press onto standard T05 pyro
- Fresnel lenses fo maximise IR collection
- Uses POL's unique free-form Fresnel system
- Designed using optical ray-tracing software
- Compact shape with clearance for pcb components
- Available in natural, white and black colours

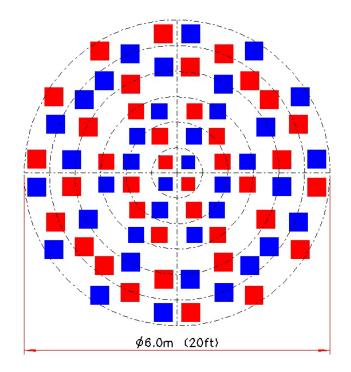
Part Number	Drawing	Colour
713-N	A3-10713	Natural
713-W	A3-10713	White
713-B	A3-10713	Black

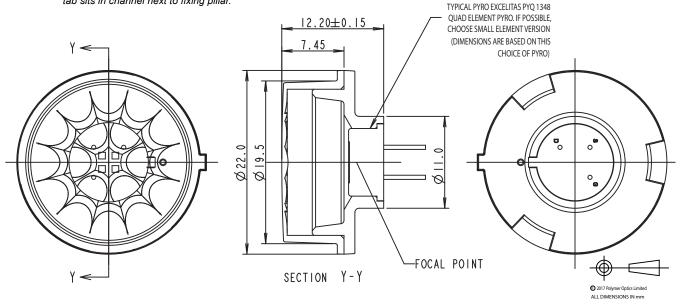
Note: White material has 25% lower IR transmission than natural material. Black material has 35% lower IR transmission than natural material.



Typical mounting method: 20x1mm o-ring stretched around lens flange. PCB screwed to housing via pillars. Orientation tab sits in channel next to fixing pillar.









# **CAP LENS RANGE**




### **FEATURES**

- Designed to press onto standard T05 pyro
- Horizontal curtain and circular beam patterns
- Choice of profile shape to suit product styling
- Designed using optical ray-tracing software
- Compact shape with clearance for pcb components
- Available in natural, white and black colours

#### **APPLICATIONS**

- Office and household lighting control
- Motion detection for security applications
- Individual luminaire switching
- Fan and air conditioning control
- Control panel illumination for appliances
- Vending machines, ATM's, streetlights





Lens pushes onto TO5 pyro. Slot in flange ensures correct orientation with pyro. Casing traps lens flange so that lens is held securely. 'O' ring can be used to seal. Lens has clearance for PCB components. Sealed lens environment prevents false detections from contamination and air movement. Indicator LED can project light through lens.

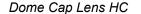


Low voltage sensor modules are available. Sensor modules have analogue pyro with switching circuit and sensitivity sdjustment. Can be combined with relay module for mains switching. Modules can be used for alarm activation or lighting.

Cap lenses can be ordered to fit most of the leading pyro-electric sensor brands such as Excelitas, Nicera, Murata and Panasonic. The lens presses onto the T05 cannister and is held at the correct focal distance.









Dome Cap Lens 360



Flat Cap Lens HC



Flat Cap Lens 360







Small and compact, these lenses are suitable for numerous security and lighting applications, in the office, or around the home. Available in two beam pattern versions, horizontal curtain (HC) and 360deg ceiling, there is a lens suitable for every application.